




## **PRODUCT FEATURES**

PERVEA is a thermally broken natural ventilation window suitable for natural day to day ventilation and smoke control for installation on vertical facades. It has a slim structure, a compact construction and excellent aesthetics with the motor fully concealed from view. Possible glazing from 13 to 61 mm. Several electric opening systems are available.





## pervea

TYPICAL APPLICATIONS

Particularly suitable for applications on facades. Installations: shopping centres; atria, offices, etc. Special profiles can be adapted for wall curtain systems or others as opening masonry.

**MATERIALS** 

The window structure consists of tempered aluminium. Both the outer frame and flap frame are thermally broken. The frame is sealed with EPDM rubbers.

**DIMENSIONS** 

Depends on type of profiles. Available in different sizes.

INSTALLATION ANGLE

The mounting angle is 90°.

**OPENING ANGLE** 

Depends on dimensions, weight and type of control system.

AIR, WIND, WATER TIGHTNESS

Air permeability: class 4 (600 Pa). Resistance to wind load: C4 (1600 Pa).

Water tightness: E (750 Pa).

THERMAL INSULATION

U-value down to 1.6 W/m $^2$ K depending on the frame/vent combination and the glass thickness. Versions with high insulation, HI and HI+, are available.

ACOUSTIC PERFORMANCE

Rw (C; Ctr) = 42 (-2; -4) dB

GLAZING POSSIBILITIES

Possible glazing from 13 to 61 mm. Other thicknesses are available in combination with other profiles.

**CONTROLS** Hidden motors in aluminium profiles:

M24V: chain electric drive (for smoke and day to day ventilation).

M230V: chain electric drive (for day to day ventilation).

**WEIGHT** Depends on dimensions and type of materials.

**OPTIONS** Custom dimensions.

Powder-coated design (any RAL colour).

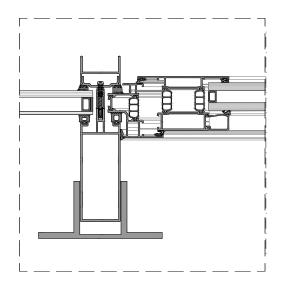
**REGULATIONS** The system has been tested and is certified in accordance with EN 12101-2.

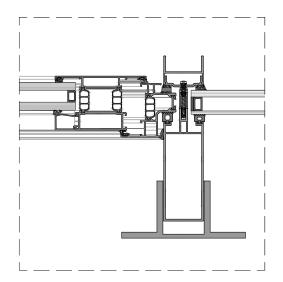
# POT PROFILE SECTION ST SECTION S2



### **SECTION S2**

**TOP VIEW** 



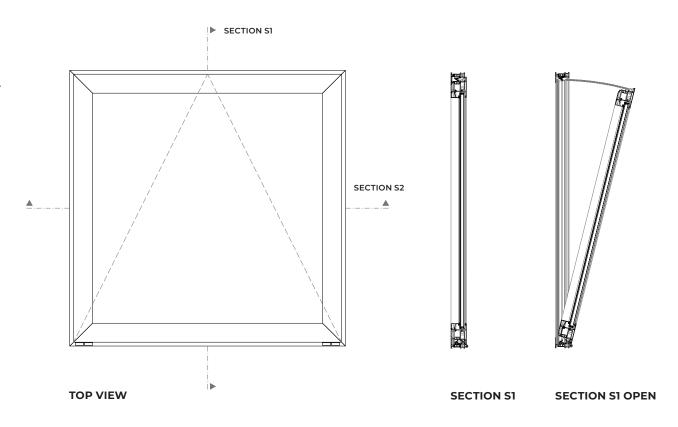


**SECTION S1** 

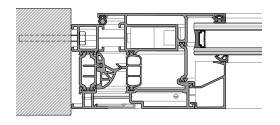
**SECTION SI OPEN** 

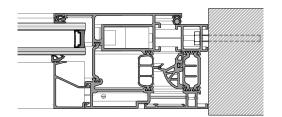
DETAIL 01 p01 wall curtain system profile

## **P02 PROFILE**









DETAIL 02 p02 masonry profile